

# Magnelis®

An innovative metallic coating that offers protection in the harshest environments



# Magnelis®

# The harshest environments need the toughest skin protection

Magnelis® is an exceptional, new metallic steel coating providing surface protection in a variety of applications against long-term wear and tear.

This unique coating offers a combination of attributes. Magnelis® provides:

- > The best corrosion resistance performance; up to 10 times better than galvanised steel
- > The best suited protection to withstand harsh environments
- > The most cost-effective alternative to the post-galvanised process

The chemical composition of Magnelis® has been optimised to provide the best corrosion-resistance results.

Magnelis® is produced on a classic industrial hot dip galvanising line, but dipped in a molten bath with a unique metallic chemical composition of zinc with 3.5% aluminium and 3% magnesium. The 3% magnesium is crucial as it creates a stable and durable layer across the entire surface and gives a far more effective corrosion protection than coatings with a lower magnesium content. As such, ArcelorMittal's Magnelis® offers significantly superior performance than alternative European products.

# Corrosion resistance in cyclic test for different Zn, Al, Mg compositions



10 µm of coating submitted for an alternating cycle of 8 hours: fog cycle (5% NaCl)/dry cycle/humidity cycle Source: ArcelorMittal R&D

Magnelis® has a natural dark grey, spangle-free smooth aesthetic aspect. Magnelis® is available with a standard environmentally friendly E-Passivation® (translucent CrVI-free temporary protection) or can be oiled on request.



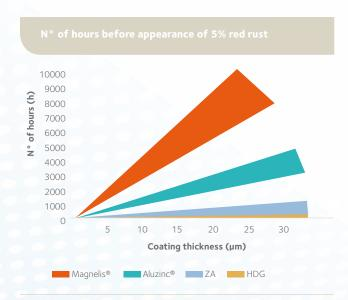
# Magnelis® Key benefits

### **Superior corrosion resistance**

Nothing offers better protection than Magnelis® in chloride or ammonia environments. Due to its unique chemical composition, Magnelis® provides superior corrosion resistance than standard hot dip galvanised steel.

The destruction of coating that occurs in an ammonia environment is seven times less with Magnelis® than with a standard zinc coating. In addition, Magnelis® guarantees a longer-lasting, active coating protection over time.

Over an eight-month period, a range of metallic coated products were submitted to salt spray tests. The results clearly highlighted the superior corrosion resistance performance of Magnelis® over other metallic coatings. No red rust was observed on the Magnelis® sample.



Corrosion resistance by salt spray test (average): Magnelis®: > 200 h/ $\mu$ m - Aluzinc®:  $\pm 100$  h/ $\mu$ m - ZA:  $\pm 25$  h/ $\mu$ m Hot dip galvanised (HDG):  $\pm 8$ -10 h/ $\mu$ m



In highly alkaline environments (pH between 10 and 13), Magnelis® demonstrates superior corrosion resistance compared to other metallic coatings.

Due to its chemical composition, the product has better quality characteristics in terms of barrier protection against corrosion in an ammonia environment.



Measurement of mass loss pH: 11.7 – Solution with 5% NH  $_{\rm 3}$  – T: 20  $^{\circ}$  C – Test duration 24 h

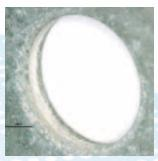
### Self-repairing protection on cut edges

In addition to being fortified by a cathodic protection equivalent to zinc coating, Magnelis® protects exposed cut edges with a thin zinc-based protective film with magnesium, which prevents corrosive reactions.

The nature of this film varies depending on the environment and the properties according to the aluminium and magnesium content.



6 months 30-40% red rust - 60% white rust



16 months 10% red rust - 70% white rust


Outdoor exposure over different time periods of Magnelis® ZM250 with 2 mm thickness in Brest (France)

Marine category C5-M (the most severe) Institut Français de la Corrosion

# An alternative to post-galvanising and other metals

Magnelis® offers a real advantage over post-galvanised products (with a ZM coating weight greater than 250 g/m²) and even over high value products such as stainless and aluminium.

Depending on the environment to which it is exposed, Magnelis® delivers a significant coating weight reduction of 2 to 4 times less than post-galvanised products, while still performing significantly better in terms of corrosion resistance and cost-effectiveness.



Salt spray test 2000 hours
Post-galvanised 85 μm coating

Magnelis® ZM250/20 µm coating

## **Environmentally responsible**

The application of Magnelis® ensures the preservation of natural resources since it uses less zinc than pure zinc coatings. Moreover, like Aluzinc®, Magnelis® reduces considerably the zinc runoff\* in soils.

\*Runoff rate: the rate of dissolution of a material from its surface into the external environment (in  $g/m^2/year$ ). In our case: the quantity of zinc washed from the surface by falling rain water.



**Brest (France)**Maritime category C3 (average)
Institut Français de la Corrosion

# Magnelis® Excellent workability

Thanks to its highly resistant, adherent metallic layer, Magnelis® can be formed in a variety of methods, including bending, drawing, profiling etc.

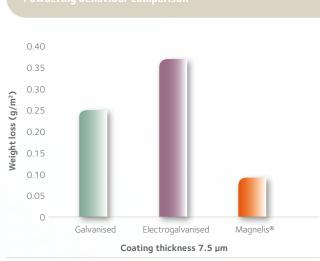
By decreasing the amount of metallic coating, while safeguarding corrosion resistance levels, spot welding is consequently improved.

A protective oxide barrier covers the weld, preventing the development of red rust. Thinner coating facilitates processing and delivers substantial savings.


Magnelis® performs three times better than standard galvanised steel, reduces powdering effect and loses less coating weight in processing tools.

# 0.30 Stick-slip from 16 MPa 0.25 Galvanised 0.20 Stick-slip from 45 MPa 0.15 Magnelis 0.00 10 20 30 40 50 60 70 80 Contact pressure (MPa)





**Lubrication: Fuchs 4107S in excess**Powdering behaviour comparison between metallic coatings expressed in weight loss (g/m²)





### Metallic coatings features comparison

| Product features  | HDG Zn   |  |                      |       | Magnelis <sup>®</sup> |                          |  |
|---|--|--|----------------------|-------|-----------------------|--------------------------|--|
| Anti-corrosion properties                                       |  |  |                      |       |                       |                          |  |
| In a chloride environment (marine site, swimming pool)          | Reference                                      |  | +                    | ++    | +++                   |                          |  |
| In an ammonia environment (stable, farm, greenhouse)            | Reference                                      |  | +                    | =     | ++                    |                          |  |
| In an SO <sub>2</sub> environment (acid industrial environment) | Reference                                      |  | +                    | ++    | +                     |                          |  |
| Temporary protection (transport, storage)                       | Reference                                      |  | +                    | +++   | +++                   |                          |  |
| Edge protection (heavy gauge, perforated sheet)                 | Reference                                      |  | +                    | _     | +++                   |                          |  |
| Corrosion of a deformed part (bent or stamped)                  | Reference                                      |  | +                    | -     | ++                    |                          |  |
| Forming properties  |  |  |                      |       |                       |                          |  |
| Bending & roll-forming  | Reference                                      |  | =                    | _     |                       | +                        |  |
| Drawing   | Reference                                      |  | +                    | _     | +                     |                          |  |
| Assembling properties   |  |  |                      |       |                       |                          |  |
| Spot welding (equivalent thickness)                             | Reference                                      |  | _                    |       | =                     |                          |  |
| Aspect  |  |  |                      |       |                       |                          |  |
| Visual appearance   | Reference                                      |  | _                    | - +   |                       | =                        |  |
| Range   |  |  |                      | = Equ | iivalent + Superi     | or <del>–</del> Inferior |  |
| Magnelis® coating range   | ZM90   | ZM120                                      | ZM175                | ZM195 | ZM250                 | ZM310                    |  |
| Coating thickness (µm/per side)                                 | 7  | 10   | 14                   | 16    | 20                    | 25                       |  |
| Steel grades  | DX51D to DX57D +ZM<br>HX260LAD to HX420LAD +ZM |  | S220GD to S390GD +ZM |       | H240D +ZM             |                          |  |
| Surface aspect  | MA   |  | MB                   |       |                       |                          |  |
| Surface treatment   | C (E-Passivation® CrVI-free)                   |  | O (oiled)            |       |                       |                          |  |
| Thickness range   | From 0.45 mm to 2 mm                           |  |                      |       |                       |                          |  |
| Width range   | Up to 1630 r                                   | nm   |                      |       |                       |                          |  |
| wiath range   | Up to 1630 r                                   | nm<br>———————————————————————————————————— |                      |       |                       |                          |  |

We regularly broaden our range of Magnelis®. For other dimensions please consult our sales network.

### Copyright

All rights reserved. No part of the present publication may be reproduced in any form or by any means whatsoever, without prior permission from ArcelorMittal Flat Carbon Europe. Care has been taken that the information in this publication is accurate, but ArcelorMittal Flat Carbon Europe and any other ArcelorMittal Group company do not accept responsibility or liability for any errors or information which is found to be misleading. The information provided in this document is purely commercial and does not have any contractual value. As this document may be subject to change, please consult the latest information in the product document centre at www.arcelormittal.com/fce.

### Credits

**Cover**: © Fotosearch

p.3: Greenhouse – Photographer: Philippe Vandenameele. Perforated sheet and stable – Photographer: Didier Bridoux. Crash barrier – Courtesy of Tubosider

**p.4-5**: Samples after salt spray test – ArcelorMittal Global R&D

**p.6**: Magnelis® samples – Photographer: Jeroen Op de Beeck

ArcelorMittal Flat Carbon Europe

19, avenue de la Liberté L-2930 Luxembourg

fce.technical.assistance@arcelormittal.com www.arcelormittal.com/fce